					-				<u>AGU</u>				
		NEX	r lun	CHEON	JUNE	18			39th	SEAS	Л		
		ROUND 2		ROU	ND 1 F	ESULTS	5/7/2	5			HISTO	RY	
		TEE-TIME			Points				Won				Last 3
							Dei	nto		Device ed	Minimum	A.,	
		LIST			over		Poi		in	Revised	Minimum	Average	Scores
		SCHEDULED	New	New	Old		Sco	red	2025	Old	Point	Point	Adjstd Pts
MEMBER	RS	NINE	Quota*	Flight	Quota	WINNERS	Front	Back	**	Quota	Score***	Score****	Recent->
ADEY	DAVE		6	В					\$0	6	5	5.0	5 4 7
AMERAULT	вов	Front						8	\$0				8
ANGELO	JOHN	Back	6	В	EVEN		6		\$0	6	5	6.0	6 6 6
ANNAIAN	ROBERT	Front	2	D	EVEN			2	\$0	2	1	1.3	0 2 2
ARMSTRONG	том	Front	8	В	+4	B Back \$40		10	\$40	6	5	5.9	6 7 10
ASSINI	RON	Front	6	С	+2			7	\$0	5	4	4.7	5 5 7
BARBOSA	RICHARD	Back	3	D	-3		0		\$0	3	2	1.7	4 2 2
BARLETTA	JOE		4	D					\$0	4	3	2.2	5 3 3
BARRASSO	ED								\$0				
BARRY	DAVID	Back	7	В	-2		5		\$0	7	6	5.1	8 6 6
BARRY	GREG	Front						7	\$0				7
BASTIANI	TONY		3	D					\$0	3	2	2.6	2 4 2
BATTLES	RICHARD	Front	6	В	EVEN			6	\$0	6	5	4.9	5 8 6
BEAUCAIRE	JIM	Front	-		_			4	\$0	_			4
BEAUPRE	RONALD	Back	6	<u> </u>	-2		4		\$0	6	5	4.3	7 5 5
BEIGHLEY	JAMES	Back	2	D	-1		2	_	\$0	3	2	2.7	2 2 2
BENTLEY	ROBERT	Front	10	<u>A</u>	-1		0	9	\$0	10	9	9.8	11 11 9
BERRY	BILL	Back	2	D	EVEN		3	-	\$0	3	2	1.9	2 2 3
BERTETTI	DAVE	Front	3 6	D C	+3 EVEN	D Back \$10		5 6	\$10 \$0	2	1 5	1.3 4.8	1 2 5 5 8 6
BESSONE BISHOP	CARLO	Front Back	0	C	EVEN		6	0	\$0 \$0	0	5	4.0	5 6 6
BLACKWOOD	DAVID	Back	3	D	-2		1		\$0 \$0	3	2	2.6	3 3 2
BLEIR	BRIAN	Dack	<u></u> З	U	-2				\$0 \$0	3	2	2.0	5 5 2
BONGIOVANNI	KEVIN ANTHONY	Front	5	D	-2			3	\$0 \$0	5	4	1.7	1 9 4
BONO	JACK	FIOIL	J	U	-2			5	\$0 \$0	5	-	1.7	1 3 4
BOOTH	WALTER	Back	4	С	+1	C Front \$10	5		\$10	4	3	3.7	3 3 5
BOTELHO	ARTHUR	Back	3	C	-4		0		\$0	4	3	3.4	3 3 3
BOYCE	BOB	Back	7	B	EVEN		7		\$0	7	6	5.6	5 8 7
BROWN	LARRY	Front	4	D	+3	D Back \$10		6	\$10	3	2	2.9	4 2 6
BROWN	RICHARD	Back	5	C	-3		2		\$0	5	4	4.5	5 4 4
BUCKLEY	JIM	Back	6	C	-2		4		\$0	6	5	4.5	4 7 5
BURKE	ED	Front	10	A	+3	A Back \$10	· ·	11	\$10	8	7	8.7	8 7 11
BURKE	HANK	Front	9	A	-1			9	\$0	10	9	9.4	9 9 9
BURKE	JOE	Front	7	C	+6	C Back \$40		11	\$40	5	4	3.5	7 4 11
BUTCHER	SIMON		8	B	-				\$0	8	7	6.3	9 8 7
CALVERT	IAN		9	Ā					\$0	9	8	8.4	8 10 8
CANNON	JERRY	Back	4	D	-3		1		\$0	4	3	2.7	5 3 3
CAPOZZI	DAN	Back	8	Α	-3		5		\$0	8	7	7.5	8 7 7
CARDOZA	PAT	Back	3	D	-3		0		\$0	3	2	2.3	3 2 2
CARUCCI	CHARLES		3	С					\$0	3	2	3.2	3 2 2
CATANZANO	PAUL	Back	7	В	EVEN		7		\$0	7	6	5.7	8 8 7
CAVALLARO	SEB		5	C					\$0	5	4	3.8	6 4 4
CHAISSON	ALEX	Front						2	\$0				2
CIACCIA	том	Front	5	С	+1			6	\$0	5	4	3.5	7 4 6
CIULLA	GUS	Front	7	С	+4	C Back \$10		9	\$10	5	4	4.0	5 6 9
COCCHIARO	TONY		5	С					\$0	5	4	4.4	4 5 6
COLEMAN	FRANCIS	Back	6	С	-1		5		\$0	6	5	4.5	7 5 5

		<u>HILL\</u>	/IEV	/ SENI	<u>or I</u>	<u>/IEN'S GO</u>	LF	LE/	<u>\GU</u>	<u>E</u>			_		
		NEX		39th	SEAS	ON									
		ROUND 2	2 ROUND 1 RESULTS 5/7/25							HISTORY					
		TEE-TIME			Points				Won				L	ast	3
		LIST			over		Poi	nts	in	Revised	Minimum	Average	s	core	s
		SCHEDULED	New	New	Old		Sco	ored	2025	Old	Point	Point	Adi	std	Pts
MEMBE	RS	NINE	Quota*	Flight	Quota	WINNERS	Front	Back	**	Quota	Score***	Score****	-	cen	
COLLINS		Front	Quota	C	-3		TIOII	4	\$0	Q uota 7	6	4.7		10	
CONSTANTINE	BILL	Front	5	C	-3 -1			4	\$0 \$0	5	4	4.1	6	4	4
COSTELLO	PETER	Back	10	A	-1		9	-	\$0	10	9	9.8	11		9
CRANNEL	JON	Back	9	A	EVEN		9		\$0	9	8	7.8	11		9
CRAWFORD	JOHN		-						\$0	-	-				
CREIGHTON	BOB	Back	10	Α	+1	A Front \$10	11		\$10	10	9	9.8	10	9	11
CUOZZO	BOB	Back	4	С	+1	C Front \$10	4		\$10	3	2	3.7	3	3	4
CURRAN	DAVE	Front	4	D	+2			6	\$0	4	3	2.8	2	6	6
D'ENTREMONT	ROGER	Front	3	D	+2			4	\$0	2	1	2.1	2	2	4
DASCOLI	ERNIE		9	Α					\$0	9	8	7.9	8	10	8
DEHART	DON		6	В					\$0	6	5	5.2	6	5	6
DENARO	PAUL		2	D					\$0	2	1	2.1	2	1	1
DEVOE	ARMAND	Front	2	D	+1			3	\$0	2	1	1.9	2	2	3
DILIEGRO	том	Back	3	D	-3		0		\$0	3	2	2.8	4	2	2
DINSMORE	FRANK	Back	14	Α	EVEN		14		\$0	14	13	13.2	_	14	14
DORSEY	PAUL	Front	6	С	+2			7	\$0	5	4	4.6	4	4	7
DOUCETTE	ROBERT								\$0	-					
EMMA	SAL		2	D					\$0	2	1	1.5	2	2	1
ETHIER	JAMIE	Front						10	\$0			4.0			10
FAY	STEVE	Bush	2	D	2				\$0	2	1	1.8	1	2	2
FERRARO	FRANK	Back	5	В	-3		2	6	\$0 \$0	5	4	5.4	5	5	4 6
FEYRE FILOSI	TOM	Front Front	11	Α	+3	A Back \$10		13	\$10	10	9	9.8	10	11	13
FISHER	JOHN WAYNE	Back	8	B	-2	A Dack 910	6	13	\$0	8	9 7	6.4	10		7
FITZGERALD	DAVE	Back	7	B	-3		4		\$0	7	6	6.4	7	7	6
FITZGERALD	RAY	Back	3	D	-2		1		\$0	3	2	2.3	4	2	2
FLYNN	JIM	Front	7	B	+2	B Back \$10		8	\$10	6	5	5.6	6	7	8
FORD	JOHN	Back					0		\$0						0
FRANZOSA	PAT	Back	4	С	-3		1		\$0	4	3	3.2	4	3	3
FULLERTON	PAUL	Back	10	Α	-9		1		\$0	10	9	9.2	11	9	9
GILARDI	LOU		6	C					\$0	6	5	4.7	7	5	5
GIRARD	BUD	Back	9	Α	+1	A Front \$10	10		\$10	9	8	8.1	8	8	10
GOULD	DAVE	Back	8	Α	-1		7		\$0	8	7	6.6	_	7	7
GRANEY	JOHN	Front	3	D	EVEN			3	\$0	3	2	2.1	3	3	3
GRANNAN	BILL		6	С					\$0	6	5	4.3	6	4	8
GREEN	тім	Back	7	В	-2		5		\$0	7	6	5.4		8	6
GUNDRUM	ED	Back	8	В	-3		5		\$0	8	7	6.1	9	7	7
HAGER	GARY	Front	2	D	+1			3	\$0	2	1	1.2	3	2	3
HAHN	TERRY	Front	5	C	+1			6	\$0	5	4	3.4		6	6
	DON	Front	7	B	-3			4	\$0	7	6	6.6	6	7	6
HENDERSON	RON	Back	5	C	-1		4		\$0 \$0	5 5	4	4.7	6	4 5	4
HOBBY HOOD	HARRIE	Back	5 1	B D	EVEN		1		\$0 \$0	5	4	5.0 0.9	0	5 1	4
НООД	CHET GREGORY	Back	13	A	-1		12		\$0 \$0	13	12	11.7		י 14	
HUNT	DAVID	Front	6	C A	+2		12	8	\$0 \$0	6	5	4.4		7	8
HUNT	STEVEN	Front			. 2			8	\$0	, J	5		1	-	8
JENSEN	RICHARD	Back	8	Α	EVEN		8	Ŭ	\$0	8	7	7.0	8	8	8
JEZOWSKI	JIM	Front	6	c	+2			7	\$0	5	4	4.0		4	7
													1		<u> </u>

		<u>HILL\</u>	/IEW	/ SENI	<u>or n</u>	MEN'S GO	LF	LEA	GU	<u>E</u>				
	NEXT LUNCHEON JUNE 18 39th SEASON													
		ROUND 2		ROU	ND 1 F	RESULTS	5/7/2	5			HISTO	RY		
		TEE-TIME			Points		0/1/2		Won			<u>.</u> .	Last	3
		LIST			over	••	Poi	ints	in	Revised	Minimum	Average	Scor	
		SCHEDULED	New	New	Old			ored	2025	Old	Point	Point	Adjstd	
		NINE												
MEMBE	RS		Quota*	Flight	Quota	WINNERS		Back	**	Quota	Score***	Score****	Recen	
JOSEPHSON	BILL	Back	5	C	+2	C Front \$40	6		\$40	4	3	3.1	4 4	
KAES	отто	Front	9	A	-1			8	\$0	9	8	6.6	12 10	-
KASPZAK	KENNETH	Back	3	D	+1	D Front \$10	4	2	\$10	3	2	2.1	22	4
KLOCKOW	DENNIS	Front	2	D	+1			3	\$0		7	1.2		3
KWIATKOWSKI	CHESTER A	Front	8	A	+1			9	\$0	8		7.2	-	9
	HENRY	Back	6	B	-2		4	2	\$0 \$0	6 2	5	5.4	7 5	5
	JAN	Front	2 8		EVEN		6	2	\$0		1	1.3	1 1	2
	PETER	Back	8 10	A	-2		0		\$0	8	9	7.1	9 7 12 11	
	GEORGE		10 8	A A					\$0 \$0	10 8	9	8.9 8.3	12 11 8 8	10 8
LASCOLA LINEHAN	MATT	Back	8 6	B	-3		4		\$0 \$0	8	6	8.3 5.5	6 6	8 6
	JEFF		6	B			4	3	\$0 \$0	6	5		7 5	5
	CHARLES	Front Front	4	D		D Back \$40		5 6	\$0 \$40	2	5 1	5.0 2.5	1 2	5 6
LOGSDON LONGO	PHIL		4	B	-4	D Dack 940	3	0	\$40 \$0	7	6	5.3	8 6	6
	ERNIE	Back	4	C	-4		3		\$0 \$0	4	3		4 4	3
MACARTHUR	KEN	Deals	4	A	EVEN		11		\$0 \$0	4		3.4 9.3	12 10	
MACDONALD	JOHN	Back	4	C A	EVEN		5		\$0 \$0	5	4	3.6	4 4	5
MACDONALD	LEONARD	Back	2	D			0		\$0 \$0	2	4		1 1	1
MACISAAC	DAN	Back	2	B	-2 -4		3		\$0 \$0	7	6	2.3 5.6	8 6	6
MAGUIRE MAILET	CHARLES	Back Back	'	D	-4		3		\$0 \$0		0	5.0	0	3
MARCHESE	GARY	Dack	2	D			3		\$0 \$0	2	1	1.4	2 1	1
	JAMES	-	10	A					\$0 \$0	10	9	9.6	10 10	
MARRIER MAZUR	PAUL		4	C					\$0 \$0	4	3	3.7	5 5	5
MCCORMICK	DAVE		6	B					\$0 \$0	6	5	5.8	5 5	6
MCKALLAGAT	JOHN	Front	7	B	+2	B Back \$10		8	\$10	6	5	6.1	6 6	8
MCQUILKIN	SHAWN JACK	Back	4	C	EVEN	D Dack with	4	Ŭ	\$0	4	3	3.3	5 3	4
MERCURI		Dack	8	B			-		\$0 \$0	8	7	5.0	10 6	7
MERKEL		Back	7	A	-4		3		\$0 \$0	7	6	6.8	7 8	6
MILOTTE	ROBERT	Front	4	D	+1			4	\$0	3	2	3.1	3 3	4
MULCAHY	BILL	TION	8	A				-	\$0	8	7	7.2	8 8	7
MURPHY		Back	9	Ā	-5		4		\$0 \$0	9	8	8.0	10 8	8
MURPHY	JAMES WILLIAM	Dack	2	D	5		-		\$0 \$0	2	1	1.1	3 1	1
NESTOR	PETER	Front	6	B	-1			5	\$0 \$0	6	5	5.1	7 5	•
NICHOLS	KEVIN	Back	12	A	-4		8		\$0 \$0	12	11	10.4	13 11	
NICIEWSKY	ROSS	Back	8	B	-5		3		\$0	8	7	5.9	6 11	
NOBLE	FRANK	Front	3	D	EVEN			4	\$0	4	3	2.3	3 3	-
NORTON	ANDY	Front	4	D	+2			5	\$0	3	2	2.5	3 3	
NYE		Tion	6	C					\$0	6	5	4.9	5 5	-
O'CONNELL	ROC	Back	9	A	-5		4		\$0	9	8	6.9	11 8	
O'KEEFE	RON	Back	6	B	+1		7		\$0	6	5	5.1	7 7	7
OLIVER	SCOTT	Front	-					11	\$0	-				11
PANTALEO	JACK	Back					3		\$0					3
PAONE	FRANK	Back					1		\$0					1
PENNY	AL	Back	7	В	-4		4		\$0	8	7	6.0	7 7	7
PETERS	REGGIE	Front	5	C	+2			6	\$0	4	3	3.1	4 3	-
PITHIS	STEVEN	Front	7	Ā	-1			7	\$0	8	7	6.8	8 7	7
POORE	LARRY	Back	7	B	-6		3		\$0	9	8	6.4	8 8	-
POPP	HAROLD	Back	8	A	EVEN		8		\$0	8	7	7.6	7 7	-
PORTER	GLENN	Front	6	B	EVEN			6	\$0	6	5	5.8	6 5	_

	HILLVIEW SENIOR MEN'S GOLF LEAGUE														
		NEX	T LUN	ICHEON	JUNE	E 18			39th	SEAS	ON				
		ROUND 2		ROU		RESULTS	- 5/7	7/25			HISTO	γ γ	_		
		TEE-TIME			Points		0,1	120	Won		1110101	<u> </u>	L	ast 3	3
		LIST			over			Points	in	Revised	Minimum	Average		cores	
		SCHEDULED	New	New	Old			Scored	2025	Old	Point	Point	ibA	std F	Pts
MEMBERS		NINE	Quota*		Quota	WINNERS	_	ont Bad		Quota	Score***	Score****	-	cent	
	-	Back	Quota 7	Flight A	-3		4		× ×	Qu0ta 7	6	6.8	8		6
QUINN	FRANK	Front	6	C	-3 +3		-	8		5	4	4.8	6		8
REED	DOUG		_	_	-				\$0	-	-		-		-
REGO	RICHARD		8	В					\$0	8	7	5.2	4	10	7
RENDA	FRANK	Front						4	\$0				1		4
RIESENBERG	DON	Front						8	\$0						8
RODENHISER	AL	Back	5	С	-4		1		\$0	5	4	4.6	5	-	4
ROSS	GEORGE	Back	9	В	+3	B Front \$40	0 1	-	\$40	8	7	6.4	7		11
SANTOSUOSSO	FREDDY	Front	6	В	+1			7		6	5	5.1	5		7
SAVAGEAU	RONALD		0	D					\$0	0	0	0.6	0		0
SCANLON	LEO	Back	44				5		\$0	-	-	7.4	Ļ		5
SEREVITCH	JAMES	Front	11	A	+6	A Back \$40		14		8	7	7.1	8 2		14 2
SHAW SIMMONS	JOHN	Eront	2	D B	-2			5	\$0 \$0	2	6	1.9 5.3	2		2
SMITH	GARY ED	Front Back	13	A	+2	A Front \$40	0 1		\$40	13	12	9.8	9		15
SMITH	PAUL	Front	5	C	-1	A FIOIL 940		4		5	4	4.1	4	-	4
SNOW	GEORGE	Front	9	A	-1			8		9	8	7.7	7	-	8
STACK	GEORGE	Back	5	C	-4		1	-	\$0	5	4	4.9	6		4
STRANDBERG	ROBERT	Front	8	A	-1			7		8	7	7.6	8		7
STRATTON	RICHARD		7	B					\$0	7	6	5.6	6	-	6
SULLIVAN	BILL	Front	12	Α	+2			13	\$0	11	10	10.2	12	10	13
SULLIVAN	DANIEL	Front	7	Α	+1			8	\$0	7	6	6.9	6		8
SWANSON	CARL								\$0				1		
TALBOT	WALTER	Back	2	D	-2		0)	\$0	2	1	1.7	1	2	1
TAMMARO	FRANK	Front	6	C	-3			3	\$0	6	5	4.6	8		5
TAYLOR	JAMES	Front	10	Α	+2			12		10	9	8.9	9		12
TRICCA	CARL		5	С					\$0	5	4	4.3	4		4
TRUITT	DON	Back	7	В	+2	B Front \$10	8 0		\$10	6	5	5.9	7		8
TSAKOS	NICK	Front	8	B	-3			5		8	7	5.5	10		7
WALDEN	GEORGE	Back	4	C	+1	C Front \$10	0 5		\$10	4	3	3.6	4		5
WALL	FRANK	Front	7	B	+1 -3			8	\$0 \$0	7	6 6	5.2 6.6	9 7		8 6
WALSH WARD	TOM	Back	5	C A			4		\$0	5	4	4.9		6	
WEINER	CHARLES	Back	2	D	+3	D Front \$40			\$40	- 5 - 1	4	0.9	2		4
WILLIAMS	LAWRENCE BOB	Back Front	2	0	-5		4	6			U	0.3	–	-	6
WITT	FRANK	Front	2	D	+2			3		1	0	0.5	0		3
YOUNG	COLIN	Back	-				8	-	\$0	· ·		0.0	Ť		8
		2400							\$0				<u> </u>	\square	-
									\$0				1		
									\$0						
-		-					_								
ROUND '	-	SCHEDULE		NEW ME	MBERS		*NI			•	of LAST 3 SO			SCI	R)
PLAYED FRONT NINE		FRONT NINE	67	TOTAL M	EMBER	<mark>S 181</mark>					E SCORES				
PLAYED BACK NINE	67	BACK NINE	75				**				MEMBER V				E
TOTAL PLAYERS	142	UNSCHEDULED	39	RAINOUT OR	OPEN D	DATE 0		***M		OINT SCO	RE = OLD Q		JS 1		
		-													
WHITE TEE MEMBERS	52			AVERAG	E QUOT	A 6.0		****AVG	PNT SC	R - CUMUL	ATIVE SINC	E SEASON	STA	RT	
GOLD TEE MEMBERS	129			APS OV	ERALL	<u>5.0</u>		LAST S	EASON'S	VALUE U	NTIL 4 ROU	NDS ARE F	LAY	'ED	
					1										_
DQ = DISQUALIFIED				ASSIGNED		WINNERS	TO DA	TE 22		GO	LF PRIZES	TO DATE		22	<u> </u>
		1	QUOTA	FLIGHT											
TEE CHOSEN	WHITE					JST PLAY FRO					MUST PLAY				
FOR SEASON	GOLD				М	UST PLAY FR	OM G	OLD T	EES	OTHE	<mark>RS IN GROU</mark>	P PLAY OTH	ER T	EE	

DQ1 Wrong Nine || DQ2 Wrong Tee || DQ3 Wrong Scorecard Side || DQ4 No Full Last Names || DQ5 No Date or Signature || DQ6 Other

	WELCOME TO T	<u>'HE</u>
* * * * * * * * * * * * * * * * * * * *	<u>39th</u>	
	SEASON	
	ROUND 1	WINNERS
$\star\star\star\star\star\star$	FRONT NINE	BACK NINE
$\star\star\star\star\star$	20 MEMBERS PLAYED +2 WON \$40 +1 WON \$10	13 MEMBERS PLAYED +6 WON \$40 +3 WON \$10
FLIGHT A 39 MEMBERS	BOB CREIGHTON \$10 BUD GIRARD \$10 ED SMITH \$40	ED BURKE \$10 JOHN FILOSI \$10 JAMES SEREVITCH \$40
$\star\star\star\star\star\star$		
$\star\star\star\star\star$	19 MEMBERS PLAYED +3 WON \$40 +2 WON \$10 GEORGE ROSS \$40	12 MEMBERS PLAYED +4 WON \$40 +2 WON \$10 TOM ARMSTRONG \$40
<u>FLIGHT B</u> 39 MEMBERS	DON TRUITT \$10	JIM FLYNN \$10 SHAWN MCKALLAGAT \$10
$\star\star\star\star\star$		
$\star\star\star\star\star$	16 MEMBERS PLAYED +2 WON \$40 +1 WON \$10 WALTER BOOTH \$10	15 MEMBERS PLAYED +6 WON \$40 +4 WON \$10 JOE BURKE \$40
FLIGHT C 40 MEMBERS	BOB CUOZZO \$10 BILL JOSEPHSON \$40 GEORGE WALDEN \$10	GUS CIULLA \$10
$\star\star\star\star\star$		
$\star\star\star\star\star\star$	13 MEMBERS PLAYED +3 WON \$40 +1 WON \$10 KENNETH KASPZAK \$10	16 MEMBERS PLAYED +4 WON \$40 +3 WON \$10 DAVE BERTETTI \$10
FLIGHT D 38 MEMBERS	LAWRENCE WEINER \$40	LARRY BROWN \$10 PHIL LOGSDON \$40
$\star\star\star\star\star$		
	MAY 7, 2025	39th SEASON
$\star\star\star\star\star\star$		PLAYED >=50% OF ROUNDS
	14% (22) OF MEMBERS	WON 22 GOLF PRIZES

WELCOME TO THE



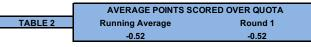
<u>39th</u>

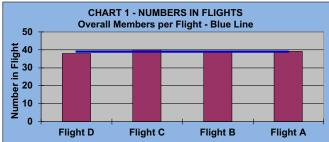


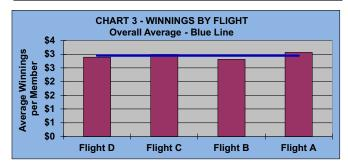
SEASON

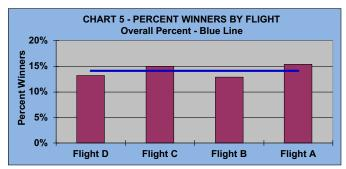
LEAGUE STATISTICS AFTER 1 ROUND OF PLAY

	TABLE 1											
	2025 SEASON - RESULTS AFTER 1 ROUNDS OF PLAY											
	Number of Players \$Won \$Won											
				Percent	\$	\$	per	per	Max	Over	Percent	
	Members (New)	Average	Winners	Winners	Allocated	Won	Member	Winner	\$ Won	"Limit"	Attendence	
Flight A	39 (0)	33	6	15%	\$114	\$120	\$3	\$20	\$40	0	85%	
Flight B	39 (0)	31	5	13%	\$114	\$110	\$3	\$22	\$40	0	79%	
Flight C	40 (0)	31	6	15%	\$114	\$120	\$3	\$20	\$40	0	78%	
Flight D	38 (0)	29	5	13%	\$114	\$110	\$3	\$22	\$40	0	76%	
Total	156 (0)	124	22	14%	\$456	\$460	\$3	\$21	\$40	0	78%	

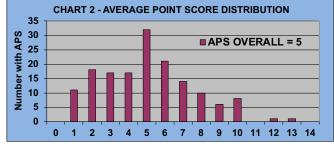




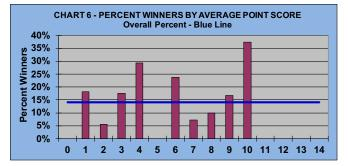




AVERAGE QUOTA TABLE 3 Before Play After Play 5.88 6.03









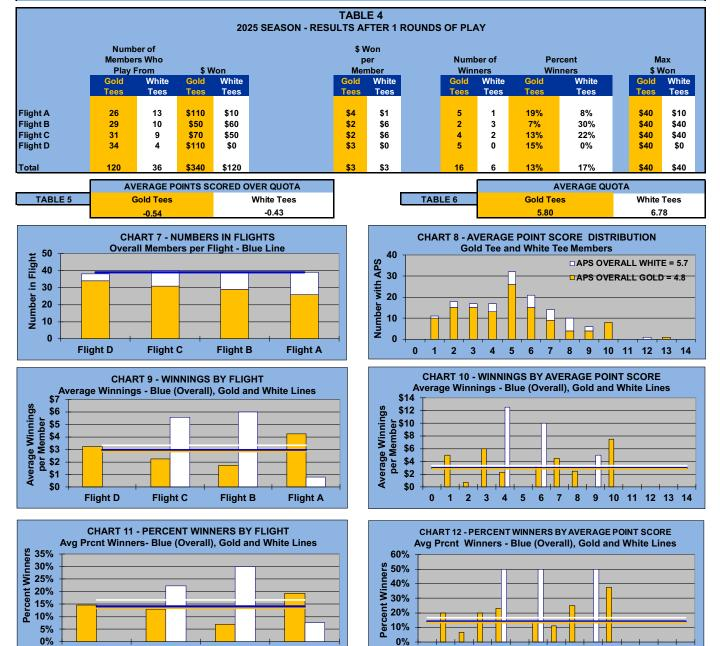
WELCOME TO THE





SEASON

GOLD AND WHITE TEES COMPARISON AFTER 1 ROUND OF PLAY



Flight D

Flight C

Flight B

Flight A

0 1 2 3 4

8 9 10 11 12 13 14

5

67

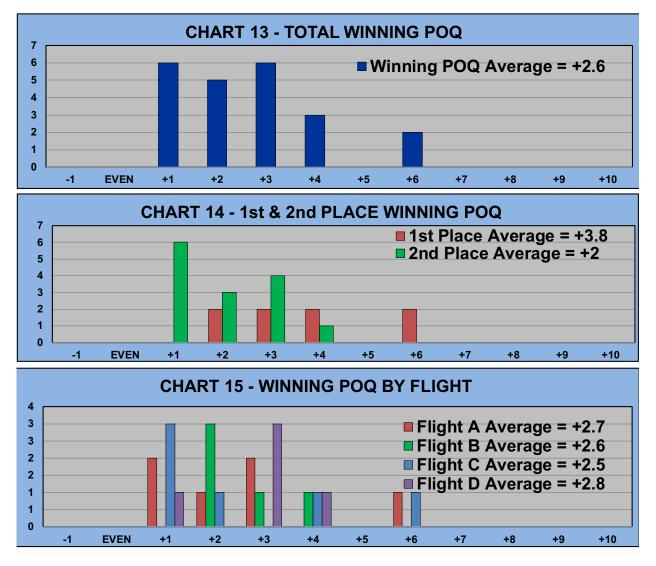
WINNING POINTS



OVER QUOTA (POQ)



AFTER 1 ROUND OF PLAY



WINNING POINTS



OVER QUOTA (POQ)



AFTER 1 ROUND OF PLAY

